

Prairie Piecemakers Quilters' Guild Inside the Guild

Website: www.prairiepiecemaker.com





*	Captain &	the Crew
	Guild Officers and	Directors
President: Sharon G	Vice President: Tannis F	Secre S
Guild Committe	ees with Directors*	
Library Committee: Bonnie R* Linda W; 2 pending Newsletter/Advertisin newsletterppm@gma	•	

50/50 Draw Committee:

Sheree S; Betty U **Retreats:** Shannon B*

Guild Committees

Jacquie B.

Secretary:

Shelley K

UFO's: Renee B

Connecting Threads: Marlene SC

Facebook Page: Jymmi Kaye D

Chervl A* Aline M

Proofreading: Frances L & Mary F

Website/Promotions Committee:

ppmqguild@gmail.com

Workshop Committee:

Membership Committee:

Program Committee:

Deena A*

Frances L

Shelby L*

Heather I*

Jymmi Kaye D

Meeting Dates 2020-2021

September 1, 2020 October 6, 2020 November 3, 2020 December 1, 2020

January 5, 2021 February 2, 2021 March 2, 2021 April 6, 2021 May 4, 2021 June 1, 2021

Want to join the Guild? Information on last page.

Currently meeting online only.

Monthly Meetings

First Tuesday of month: September to June, 7 to 9 pm

Good Shepherd Lutheran Church 3825 Hillsdale Street Regina SK S4S 3Y5

Website: www.prairiepiecemaker.com Facebook: Prairie Piecemaker Quilters' Guild Newsletter: newsletterppm@gmail.com Email: ppmqguild@gmail.com

Copyright: Prairie Piecemakers Quilters' Guild Inc.

Prairie Piecemakers Quilters' Guild, Box 33043, Cathedral P.O. Regina, SK S4T 7X2



Treasurer:

Marlene SC

President's Message December 2020

Sharon G

The holiday season is upon us. Admittedly I've been anxiously anticipating 2021, if for no other reason than to put 2020 behind us. I even based my president's challenge on it, which I hope you were able to participate in.

I do have to admit that this Christmas feels like a gift. Every year I feel terrible that I don't send as many cards as I'd like to. I don't get around to making handmade gifts, which I always want to do, but never quite accomplish. And baking? That's always a lovely thought, but rarely becomes a reality. I want to be Martha Stewart, but it just doesn't happen. I just find the season too hectic to really accomplish anything.

But here we are - the beginning of December, and we've been given the gift of time. As of today, we have three full weeks with loads of time on our hands. Later this week, I have plans to get together with friends for a Christmas drink ... on Zoom. Which is great, because I don't have to clean the house or make a cheeseball! I've already written a few Christmas cards, and will do more. I've started a few gifts that I'm actually making myself. And I've managed to do a bit of quilting too. So, as much as I'd like to forget 2020, I need to see the silver lining and be grateful for this quiet, contemplative time we've been given.

There's no doubt that Christmas 2020 will be memorable, perhaps not for the reasons we'd like. But let's all do our best to stay merry and bright, and be grateful for all we have. Because I think next year is looking brighter and better for us all.

Stay safe and keep quilting!




Program


Shelby L







Joan G and Lori T are going to present Borders, Edges and Half square triangles.



www.PreCutStash.com

SHOP PRECUTS AND PATTERNS

ORDER ONLINE AND PICKUP IN STORE

1230 ST. JOHN STREET, REGINA, SK 306-585-2227







Bonnie R Linda W





Our Website is Active





On November 18, the Guild launched the new

website and communication system.

Website – Why the change

- 1. The cost to host the new website is significantly less than the former site.
- 2. The new site is now mobile friendly
- 3. We can now link Facebook and the website
- 4. The blog function is working
- 5. The analytical reports will help guide us on how and what we communicate to the members and community

Mailchimp – Secure and can handle the volume

- 1. In addition to the new website the Guild will also be using a new communication tool called Mailchimp.
- 2. All blog subscribers will be entered into the Mailchimp system through the website
- 3. All members will be entered into the system to receive the emails from the membership committee
- 4. All members will be automatically subscribed to the blog and email system. Members may choose to unsubscribe from the blog if they choose too but still receive the Guild emails. This is no different than what was happening before except it is coming from the Mailchimp system and not from the Membership committee's home computers.
 - a. It was brought to our attention that sending emails out to the members from the home computers was becoming more and more difficult.

Facebook – Member driven

1. The Guild members are the drivers of Facebook. We encourage you to post pictures of your quilts, share what you have learned and create a community of quilters.

Jymmi Kaye D





Marlene SC

Please Notice This



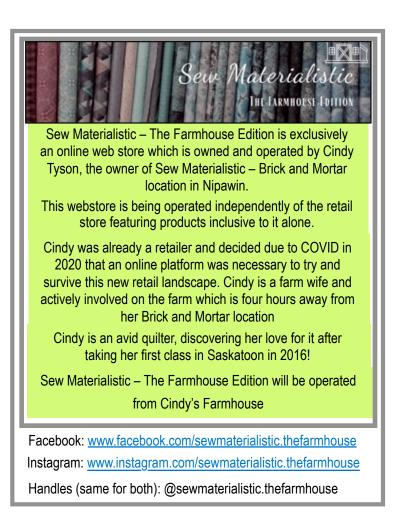
Connecting Threads will be cancelled until the new year and assessed at that time as to when it will be safe to resume at the Neil Balkwill Centre. We are still accepting quilts and fabric so give Darlene or me a call if you have these items.



Placemats and pillowcases can be left with either Darlene (306-584-8125) or Marlene (306-586-5346). Placemats are required by Dec 1st and pillowcases by Dec 15th.

Loreen's Sewing School

Children's Sewing Classes Registered "Kids Can Sew" Instructor Loreen Yanko, Owner loreenyanko@gmail.com 95 Dale Cres Regina, Saskatchewan S4N 5J6 306 761-0841





- **D**

NOTES:

Teams have been made up per point value. Picture of finished UFO can be emailed to <u>wat2so@accesscomm.ca</u>

Earn bonus points for a label.

Point standing as of Nov. 27/20



TEAM A - 10

Cindy - 3 Dot Jacquie - 7 Tannis



TEAM B - 11

Judy - 7 Carol Healther - 4 Shannon



TEAM C - 30

Sharon Colleen - 22 Renee - 8



TEAM D - 19

Jymmi Kaye Betty Robin - 19 Jill



Computerized Longarm Quilting

Specializing in "Edge to Edge" Ouilting Theoremands of Patterns to select from



Offering: large selection of wide fabric: Cotton, Flannel, & Fireside 50/50 Cotton-Bamboo & 100% Arctic Cotton Batting Plus.

We also sell regular fabric, notions, patterns and more..

Open 9 to 5 Mon-Friday & most Saturdays (call ahead)

76 Halifax Ave Melville, SK Phone: 306 760-1573 or 306 728-8199 cell innovativequilting@sasktel.net

"IT'S NOT A QUILT UNTIL IT'S QUILTED"



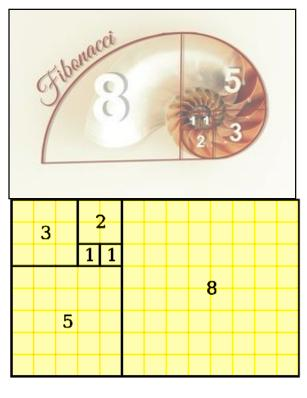
November 23, 2020

Some time ago we had a presentation about using a fibonacci sequence in our quilt designs. Just missed the commemoration date but I thought it might be interesting to revisit this idea. There are quilters who use these principles to great effect.

Because this numerical sequence appears so frequently in nature it has been suggested that following these principles make a quilt pleasing to the eye.

Maybe some of our spatial experts can work it into the new TEMPERATURE quilt project!





https://jinnybeyer.com/fibonacci-and-the-golden-ratio/



12



https://canadianquilter.com/



Canada's National Quilt Event

Quilt Canada 2021 Important Changes!

Due to health and safety concerns surrounding the global pandemic, we have made the difficult decision to cancel the **in-person** Quilt Canada 2021 in Toronto. We are currently looking into an **alternative virtual event** for 2021. Please continue to check back here and watch our social media platforms as plans are shared.





Went Shopping when I was hungry today. I am now the proud owner of Aisle 7! So if you are hungry and feel the need to shop, try Perwinkle. We have all sorts of new and fun fabrics, all high in fiber and low in fat, AND we don't have an Aisle 7. So you are safe with us!!

iwinkle

Quilting & Beyond 270 - 2600 Eighth St. E., Saskatoon, SK ph: 306-933-3072 e-mail: periwinkle@sasktel.net follow us on *instagram* and *facebook*

www.periwinkle.biz





The Quilts of Gee's Bend

https://www.arts.gov/stories/blog/2015/quilts-gees-bend-slideshow



The quilters of Gees Bend, recipients of the 2015 NEA National Heritage Award. From left to right: Loretta Pettway, Lucy Mingo, and Mary Lee Bendolph. Photo by Tom Pich

When enslaved women from the rural, isolated community of Boykin, Alabama—better known as Gee's Bend—began quilting in the 19th century, it arose from a physical need for warmth rather than a quest to reinvent an art form. Yet by piecing together scraps of fabric and clothing, they were creating abstract designs that had never before been expressed on quilts.

These patterns and piecing styles were passed down over generations, surviving slavery, the antebellum South, and Jim Crow. During the Civil Rights movement in 1966, the Freedom Quilting Bee was established as a way for African-American women from Gee's Bend and nearby Rehoboth to gain economic independence. The Bee cooperative began to sell quilts throughout the U.S., gaining recognition for the free-form, seemingly improvisational designs that had long been the hallmark of local quilt design. As awareness grew, so did acclaim, and the quilts entered the lexicon of homegrown American art.

Since then, quilts from Gee's Bend have been exhibited at the Museum of Fine Arts, Houston, the Philadelphia Museum of Art, the Whitney Museum of American Art, and others. In 2006, the U.S. Postal Service even issued ten commemorative stamps featuring images of Gee's Bend quilts.



Blocks and Strips by Loretta Pettway. Photo by Steve Pitkin/Pitkin Studio, courtesy of Souls Grown Deep Foundation



Log Cabin, Straight Furrows by Lucy Mingo. Photo by Steve Pitkin/Pitkin Studio, courtesy of Souls Grown Deep Foundation



Strips and Strings, 2003, by Mary Lee Bendolph. Photo by Steve Pitkin/Pitkin Studio, courtesy of Souls Grown Deep Foundation 15

https://www.soulsgrowndeep.org/gees-bend-quiltmakers



Please don't hesitate to call us for any of your longarm needs.

Quilt Discovery Experience

The Log Cabin block is one of the most well-known and popular of all patchwork patterns. To pioneers traveling West, it symbolized home, warmth, love and security. The center square of the block was done in red to represent the hearth, the focal point of life in a cabin or home.



The name, Log Cabin, comes from the narrow strips of fabric, or logs arranged around the center square. Each fabric strip or log was added to the pattern in much the same way logs were stacked to build a cabin; and because the straight lines and small pieces of the pattern could utilize almost any fabric scrap available, it often became the final step in the recycling of fabric.

Many Log Cabin patterns were worked in two color schemes, lights and darks, divided diagonally in the middle. This represented the sun's east to west movement in the sky. As the sun rose, its light shown on the cabin, creating the light side of the block. As the sun traveled west, part of the cabin was left in the shadow, creating the dark side of the block. This is often called the Sunshine and Shadow pattern.



I'm loving these small clips for holding the border in place. Really works well and keeps the pin pricks to a minimum.

Deena A

Why Use Sewing Clips?

https://fancycollective.com/blogs/sew-easy/why-use-sewing-clips





SEWING CLIPS....WHAT'S ALL THE FUSS?



https://www.littletshaberdashery.com/2016/04/22/sewing-clips-whats-all-the-fuss/

So, you've heard your sewing friends talking about them, seen people on social media raving about them but you're still not sure if they are for you. Here's a quick guide of pro's and con's that will hopefully help you make up your mind! A quick disclosure from the outset, I'm a big clip fan! I've been using them for a while now and just love sharing how awesome they are with everyone else.

No matter if you sew or quilt, our blog is just the thing for you!

The <u>MadamSew sewing blog</u> is truly our pride and joy! We work hard to add a new post each and every week, so you'll always have something new to discover - and we frequently include new sewing projects, tutorial videos, and much more!



This and That 🗓



https://calendar.spiritrock.org/residential-retreats/

Residential Retreats

SPIRIT ROCK ONLINE In response to current conditions, Spirit Rock's Dharma programs are now offered exclusively online. We have heard from our online practitioners how comforting, inspiring, and helpful it can be to practice together virtually-the felt sense of the dharma and the sangha shine through. Practicing deeply in our living spaces allows unique opportunities for integrating the teachings in the midst of our lives.

😸 chopra



Link

CHATELAINE

Meet Chatelaine's 2020 Women Of The Year!

Join us in celebrating their grit, talent and tenacity. Each has made waves in her respective sphere and each shares her own highlight from this highly eventful year. By Maureen Halushak Updated November 23, 2020

https://www.chatelaine.com/living/women-of-the-year-2020/ - gallery/women-of-the-year/slide-1








Mark Fitzpatrick with their picture *Terry the Turtle flipping the bird* "I was swimming with this turtle at Lady Elliot Island on the Great Barrier Reef when he flipped me the bird!"

https://www.comedywildlifephoto.com

Need a break from quilting?

An Elm Creek Quilts Sampler : The first three novels in the popular series



-Chiaverini, Jennifer.



Here's where it all began -- the three novels that first made beloved friends of the Elm Creek Quilters, who stepped out of Pennsylvania's idyllic Elm Creek Manor and into the heart of America.

I finished this first set of 3 and I can completely recommend them. Compelling characters, interesting plot line and quilting scenes throughout the books. How about you?

Deena A.



Most Popular Books Published In 2020

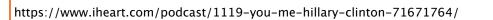
https://www.goodreads.com/book/popular_by_date/2020

Bestsellers: Hardcover Fiction, September 19, 2020



http://trk.cp20.com/click/e7a4-2b0j0b-qzw273-acqmadr3/ pmreg33oorqwg5boivugc43iei5cezbwizeskmsggvktarljjr5de5sloj4dmzsli5ggy3kboeztinkbi5tce7i%3D

Hillary Clinton sits down for candid, in-depth, and sometimes hilarious conversations with people she finds fascinating. With help from her guests, Hillary will tackle the topics that shape our lives, from faith to the pressing political issues of our time to cooking tips for the cooking-challenged.





https://writeathon.ca/



Every year around International Human Rights Day on December 10th,

hundreds of thousands of people around the world send a letter or an e-mail

on behalf of someone they've never met. Join us for Write for Rights.









"November marks the end of era for Globe Theatre. We have officially packed up and moved out of 1801 Scarth Street! Since 1981, Globe has called the Prince Edward Building home and now for the next few years, this will not be the case. Our precious heritage building is undergoing the necessary renovation to sustain Globe in the heart of Regina's downtown for decades to come.

In the meantime, our team will be moving to 500E - 2201 11th Avenue, where we will be scheming and planning upcoming programming for you to enjoy! Stay tuned for more information on our renovation and programming!"

Jaime Boldt, Executive Director



Guidelines for sending your holiday cards and packages

When to send packages within Canada

Domestic parcels	PriorityTM	Xpresspost [™]	Flat rate box	Regular Parcel TM
Local	December 21	December 21	December 21	December 18
Regional	December 21	December 21	December 17-21	December 15-17
National	December 21	December 18	December 11-18	December 9-16

https://www.canadapost.ca/cpc/en/our-company/news-and-media/corporate-news/holiday-sending-guidelines.page



Re-Open Saskatchewan Plan

What's New November 27, 2020

The following guidelines have been updated to align with the new public health orders.

- Child Care Guidelines •
- **Places of Worship Guidelines** •
- Primary and Secondary Educational Institution Guidelines •
- **Restaurants and Licensed Establishments Guidelines** •
- **Grocery Store Guidelines** •
- **Public and Farmers Markets Guidelines** •
- **Clothing and Retail Guidelines** •
- Gyms and Fitness Facilities Guidelines •
- Sports and Activities Guidelines •
- Arena Facility Guidelines •
- **Recreation Guidelines** •
- Child and Youth Day Camps Guidelines •
- Libraries, Museums, Art Galleries and Animal Exhibits Guidelines •
- Movie and Live Theatre Guidelines •
- Performing Arts Guidelines •
- Casino and Bingo Hall Guidelines •
- **Temporary Food Vendor Guidelines** •
- Racing and Rodeo Guidelines •
- **Banquets and Conference Facilities Guidelines**
- Car Show and Trade Show Guidelines •
- Fall Activity Guidelines •



Many beautiful quilt kits available and some supplies for sale. These kits are all top quality fabrics assembled by quilt stores locally or while on trips. All have been properly stored in a smoke free home. Email for photos and contactless viewing.

.

Thank you

Tara @edgeofthesand@gmail.com

Everything You Need to Know About the "12 Days of Christmas" Meaning

https://www.goodhousekeeping.com/holidays/christmas-ideas/a29212592/12-days-of-christmas-meaning-facts/

In the Christmas song, "The 12 Days of Christmas", how many total gifts does her true love give to her?

The gifts are:

- 1. A partridge in a pear tree,
- 2. Two turtle doves,
- 3. Three french hens,
- 4. Four calling birds,
- 5. Five gold rings,
- 6. Six geese a-laying
- 7. Seven swans a-swimming,
- 8. Eight maids a-milking,
- 9. Nine ladies dancing,
- 10. Ten lords a-leaping,
- 11. Eleven pipers piping,
- 12. Twelve drummers drumming.



Prairie Piecemaker's Quilter's Guild General Membership Meeting Time: Dec 1, 2020 07:00 PM Join Zoom Mtg Meeting ID: 846 7464 6777 Passcode: see email from Membership Committee <u>https://us02web.zoom.us/j/84674646777?pwd=aWRkVk5ITmIMNTdEWGVwL09aT2FkUT09</u>



PARTY

Regular meeting format will resume at the January 2021 meeting.







Prairie Piecemakers Quilters' Guild Regular Monthly Meeting – November 3, 2020 Zoom Virtual Meeting due to COVID-19 Gathering Restrictions

Welcome and Call to Order – the President Sharon G. called the meeting to order at 7:00 p.m.

Approval of Meeting Minutes – Minutes of the October 6, 2020 meeting were approved. Motion to accept the minutes made by Marlene S.C. and seconded by Jacquie B. Carried.

Business Arising

Challenge – Jymmi Kaye D. presented the temperature quilt challenge found on page 15 and 16 in the November newsletter.

Shelby L. had a request for facemasks for nursing home staff to use when they are not at work. See the newsletter for details, page 32.

Program – Shelby L. introduced Dawn Piasta and her presentation on Art Quilts.

Director Reports:

President – Reminder about the Christmas challenge. Show your item at our December meeting. There will be prizes. **Vice President** – Zoom Christmas party. Dress up party – dress formally, or Christmassy. There will be games and prizes. Please make placemats and pillowcases for charity. We'll figure out how to get them from you.

Treasurer – no report

Newsletter – Deena A. noted we have a new advertiser in the newsletter.

Website – Jymmi Kaye D. reported the blog was not working well, but she is working on it. If there is anyone that could help with Facebook, she'd appreciate the help.

Workshop -- Heather I. is postponing the dyeing workshop since the infection levels are rising and restrictions have increased.

Program—Shelby L. reported Martha Cole is presenting at the December meeting.

Library – nothing new to report. Membership– Cheryl A. reported 91 paid

members to date. Fifty-six members present tonight. Theresa R. is visitor tonight.

Committee Reports:

Connecting Threads – November 5 meeting is cancelled. If numbers continue to increase, more meetings will be cancelled. Marlene will circulate an email. Meetings at Neil Balkwill are restricted to fifteen people at a time.

UFO - Renee B. advised there are four teams participating in the UFO challenge. **Retreats** – No new information.

Door prizes – Winners are Pat P. and Norma P. **Show and Share**

Adjournment – Meeting was adjourned at 8:17 p.m.

Next meeting is December 1, 2020.



Advertising Information

Inside the Guild The Prairie Piecemakers Quilters' Guild is

entering its twenty-seventh year as an incorporated organization, serving quilters, promoting the quilting arts and supporting the development of quilting in Regina. Your advertisement is an effective way to reach a local and a broader audience of quilters:

Local audience: the Prairie Piecemakers Quilters' Guild publishes 10 newsletters each year, monthly from September through June. The newsletter is distributed to all Guild members (currently 128 members and growing).

Extended audience: advertisers in the newsletter are recognized on the Guild website (www.prairiepiecemaker.com) with a link to their website and/or contact information.

Each newsletter is posted on the Guild website and remains available for public download through the newsletter archive.

Timelines:

Advertisers should send their advertisement copy to the editor of the guild newsletter two weeks before the end of the month prior to the next issue of the newsletter. Please see the Guild website for our Advertising Guidelines.

Contact:

Inside the Guild Newsletter Editor Prairie Piecemakers Quilters' Guild Box 33043, Cathedral P.O. Regina, SK S4T 7X2 Telephone: 306-584-9509 Email: newsletterppm@gmail.com Website: www.prairiepiecemaker.com

Want to join the Guild?

Visitors and new members at all levels of quilting are welcome.

Guild membership consists of guilters of varying ages and abilities who share a great appreciation for the art of quilting and the fabric used to piece the quilts together:

- The membership year runs from July 1 to June 30 of the following year.
- New members are welcome at any time during the quilting season.

The Guild is a member of the Canadian Quilters' Association.

Please contact us by email at ppmqquild@gmail.com, through the website, or directly to a Membership Committee member (pg. 2).

Commerci	al Adver	rticin <i>o</i> T	lates
COMMETCI	ai Auvei	TOTOTIE T	lauco

Single Issue Rate			Full Year
Category	Size	Rate	Rate
Full page	7.5" x 10"	\$50.00	\$250.00
Half page (horizontal)	7.5" x 5"	\$25.00	\$125.00
Half page (vertical)	10" x 3.75"	\$25.00	\$125.00
Quarter page	3.75" x 5"	\$16.00	\$80.00
Business card	3.75" x 2.5"	\$8.00	\$40.00

Non-Commercial **Classifed** Advertising Rates

Advertisements must be sewing, quilting, or fibre art related. 1/4-page and 1/2-page advertisements, containing a photo, a graphic, or an image are to be in .pdf, MSWord, or .jpeg format (ready for insertion) and sent to newsletterppm@gmail.com. Include your complete contact information.

Please make your cheque payable, in the correct amount, to PPQG and forward it to Prairie Piecemakers Quilters' Guild, Box 33043, Cathedral PO, Regina, SK. S4T 7X2.

Advertisement Sizes	Guild Member	Non-Guild Member
	Per issue	Per issue
Classified Ads of 50 words or less - no photo, graphics, or images	FREE maximum insertion 3 months	\$8.00
1/4 page	\$5.00	\$16.00
1/2 page	\$10.00	\$25.00

Except where noted, all graphics and photographs are from Google Images.

..... **Privacy of Information:** As a public organization, the Prairie Piece Makers Quilters' Guild, Inc. (PPQG) is compelled to abide by the Canadian rules applying to the Privacy of Information. We cannot share information about members without this consent. The personal information collected consists of name, address, telephone number, and email address and is used to contact members for Guild business. As the Guild's membership form does not specifically ask members if they will allow their names to be published in the newsletter, the newsletter will not publish full names, excepting for the executive and committee chairpersons, who have signed disclaimer forms for the editor or when expressed permission is provided. When submitting articles for the Inside the Guild newsletter, please state as to whether you will allow your full name to be published in the newsletter print format, available at Guild meetings and the online copy published on the Guild's website. Thank you.